Briefing to Begin Shortly



Current Status

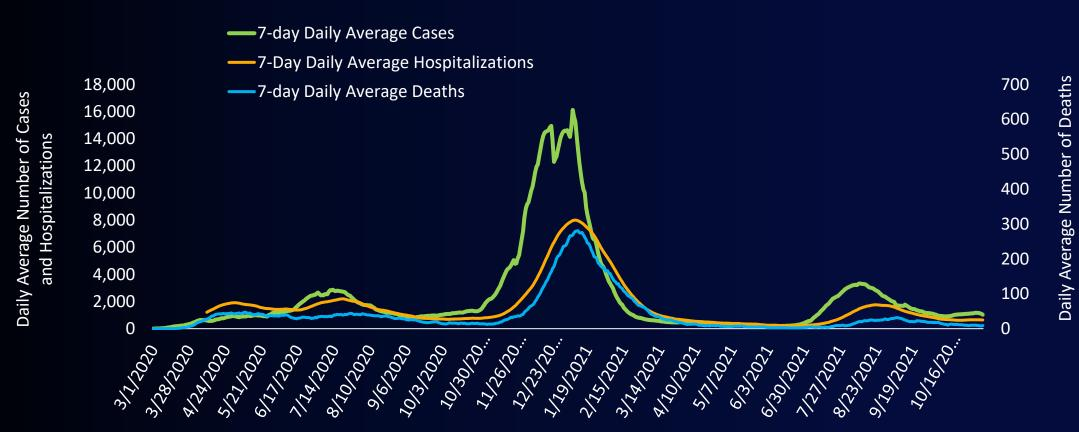
Deaths Reported Today	26
Total Deaths	26,949
Cases Reported Today	1,088
Total Cases	1,515,324
Total People Tested	9,292,712
Daily Test Positivity Rate	1.1%
7-Day Daily Average Case Rate*	8.7
7-Day Cumulative Case Rate (per CDC)	81
Currently Hospitalized	616

*As of 11/15/21

covid19.lacounty.gov

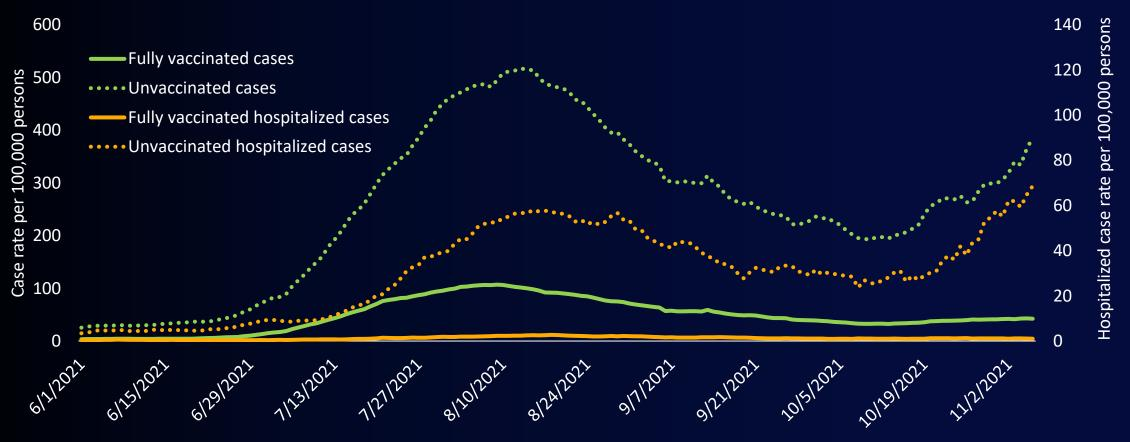


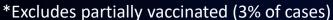
Daily Average COVID-19 Cases by Episode Date, Hospitalizations, and Deaths by Date of Death March 1st, 2020 – November 10th, 2021





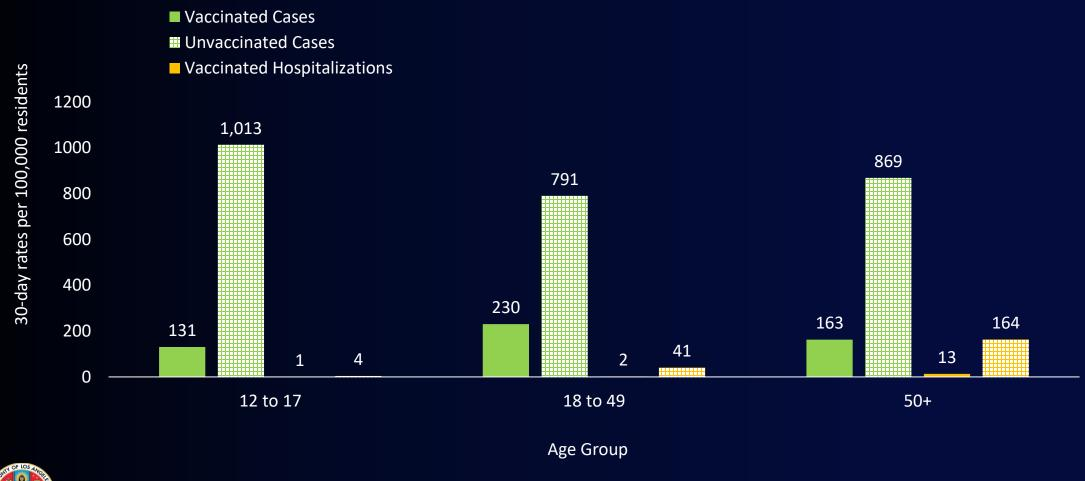
7-Day Cumulative Age-Adjusted Rates by Vaccination Status* June 1st - November 6th, 2021







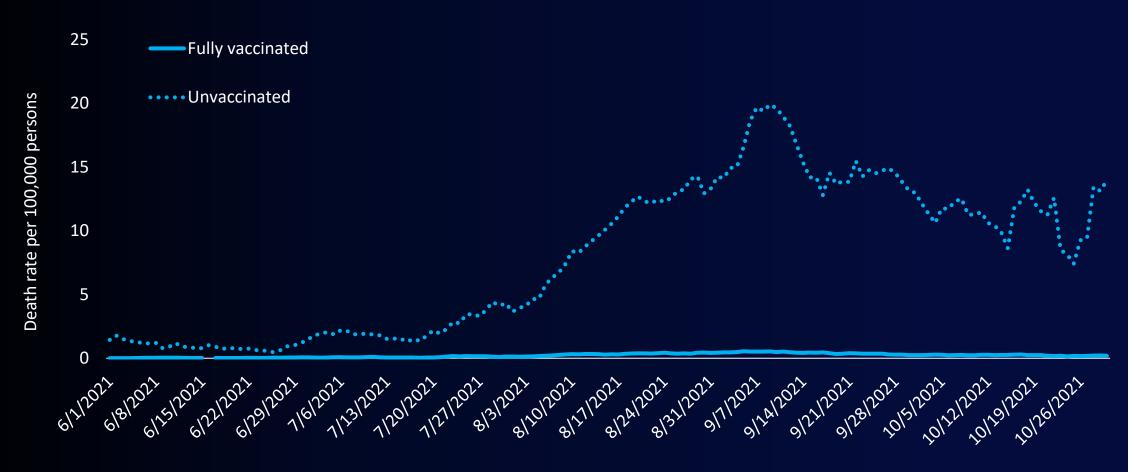
30-Day Cumulative Age-Adjusted Case and Hospitalization Rates by Vaccination Status and Age Group, October 5 – November 5, 2021

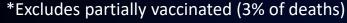




covid19.lacounty.gov

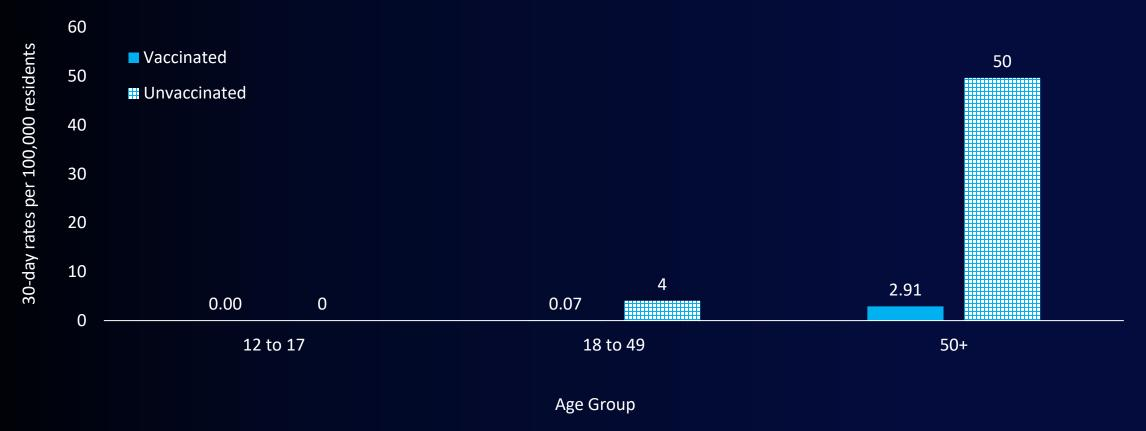
7-Day Cumulative Age-Adjusted Death Rates by Vaccination Status* June 1st – October 30th, 2021







30-Day Cumulative Age-Adjusted Death Rates by Vaccination Status and Age Group October 5th – November 5th, 2021





Case and Testing Characteristics in Top Ten LAC Cities/Communities for Case Incidence October 24th – November 6th, 2021

	Metrics from October 24 – November 6			Overall City/Community Metrics		
	14-Day Case Rate*	% Cases in HPI+ ZIPs	14-Day Testing Rate	% Fully Vaccinated	Cumulative Case Rate*	
Lancaster	338	100%	6,492	58%	18,370	
Palmdale	331	100%	6,874	66%	19,539	
Studio City	301	0%	22,250	79%	10,126	
Santa Clarita	289	28%	7,834	75%	13,005	
Wholesale District	288	100%	23,369	79%	22,326	
Downtown	288	96%	49,773	89%	21,804	
Stevenson Ranch	287	0%	8,119	76%	8,550	
Venice	286	0%	17,612	76%	10,206	
West Hills	280	28%	23,436	76%	10,964	
Willowbrook	279	100%	19,340	62%	23,340	
Los Angeles County	161	54%	14,015	73%	14,629	

^{*}Rates are age-adjusted and per 100,000 people





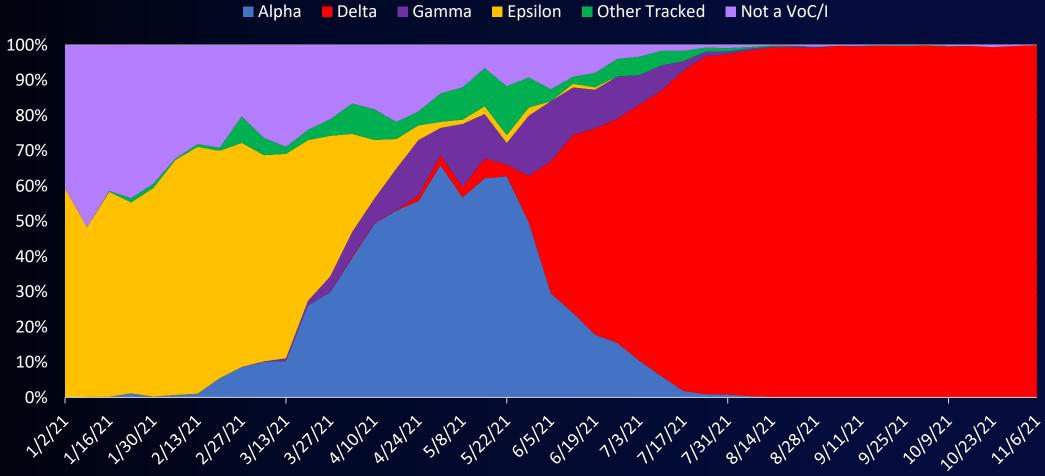
Covid Among Fully Vaccinated People in LAC as of November 16th, 2021

- 5,988,641 fully vaccinated
- 75,249 (1.26%) tested positive
- 2,528 (0.042%) hospitalized
- **422 (0.007%) died**





Most Commonly Identified Variants Among LAC Residents as a Percentage of Sequences Reported to Public Health



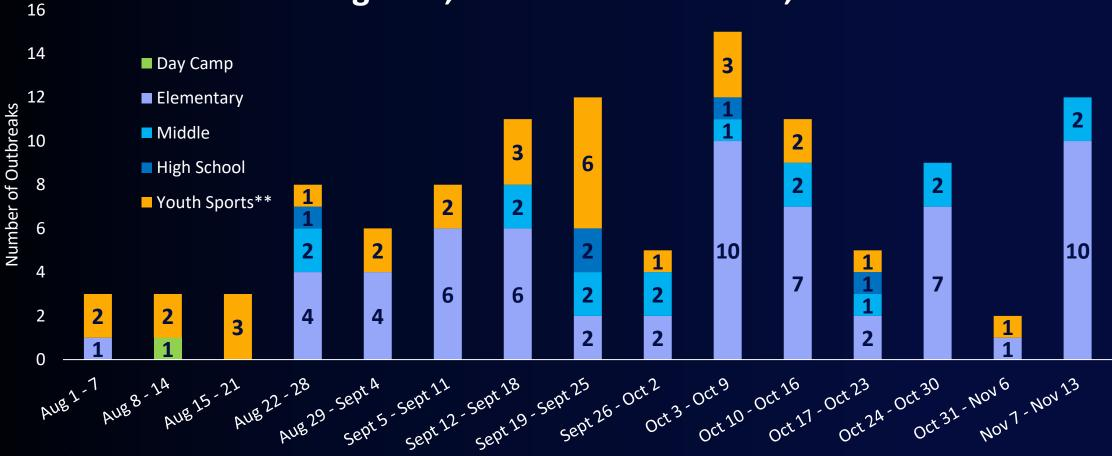




¹ Based on reports received through midnight 11/15/2021. May include duplicate reports. Close contacts with an unknown affiliation are classified as students. Counts for the most recent weeks should be interpreted cautiously due to reporting delays.



Outbreaks in TK-12 Schools and Programs August 1, 2021 – November 13, 2021*



*Outbreaks are reported by the date the outbreak investigation was opened. Outbreaks may still be open and under investigation ** All but one of the Youth Sports Outbreaks have been in a high-school setting.

covid19.lacounty.gov

Proportion of LAC Residents Vaccinated by Age Group as of November 14th, 2021

	≥1 Dose	Fully Vaccinated
% LAC Residents 65+	95%	87%
% LAC Residents 5-11	7 %	N/A
% LAC Residents 12-17	75 %	66%
% LAC Residents 12+	82%	73%
% LAC Residents 5+	75 %	67%
% of 10.3 million LAC residents	71%	63%

979,924 additional/booster doses have been administered by LAC Providers to LAC & Non-LAC Residents



Who Is Getting Vaccinated – and Who Is Not?

	5-11	12-17	18-29	30-49	50-64	65+	Entire racial/ethnic group ²
Black/African American	4	46	43	56	65	75	54%
Latinx	3	61	58	63	75	84	59%
American Indian/Alaska Native ¹	12	81	83	87	70	78	75%
White	13	72	72	74	69	87	72%
Asian	14	93	87	82	82	88	80%
Entire age group ³	7%	75%	74%	80%	84%	95%	75%

¹Likely an overestimate due to inclusion of multiracial people

³Subgroup data for NHOPI, multiracial, other, and unknown categories included in overall count but not displayed due to likely inaccurate estimates



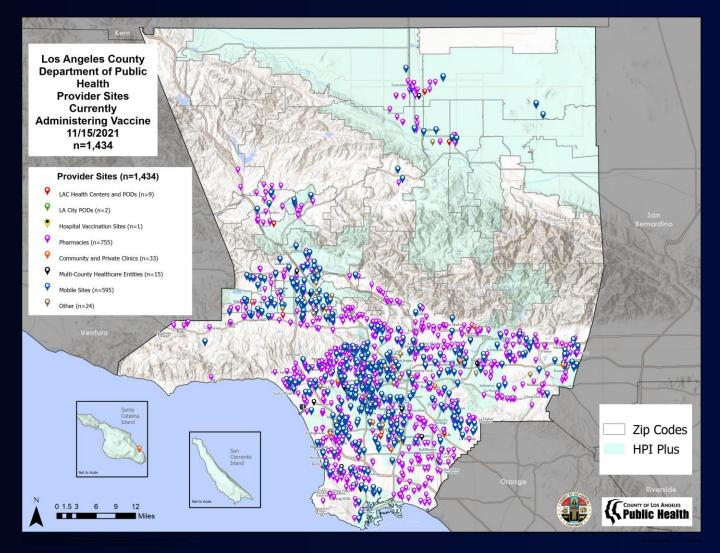
²LAC residents 5 and older (including Long Beach and Pasadena)

LAC Residents 5-to-11-year-old Vaccination by HPI Plus as of November 14th, 2021

	5-to-11-year-olds Vaccinated in LAC ZIP Codes		
	#	%	
HPI+ ZIP Codes (Hardest Hit LAC Neighborhoods)	21,271	3.9%	
Other LAC ZIP Codes	43,400	12.5%	
All ZIP Codes	64,671	7.2%	

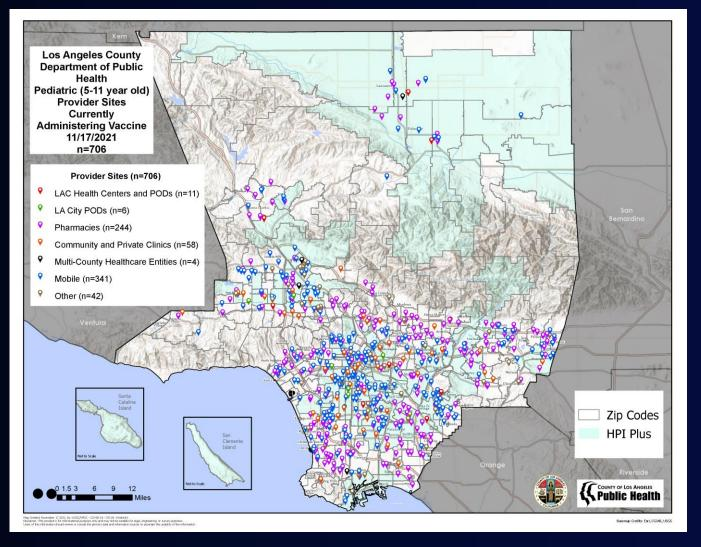


Fixed and Mobile Vaccination Sites Currently Administering Vaccine



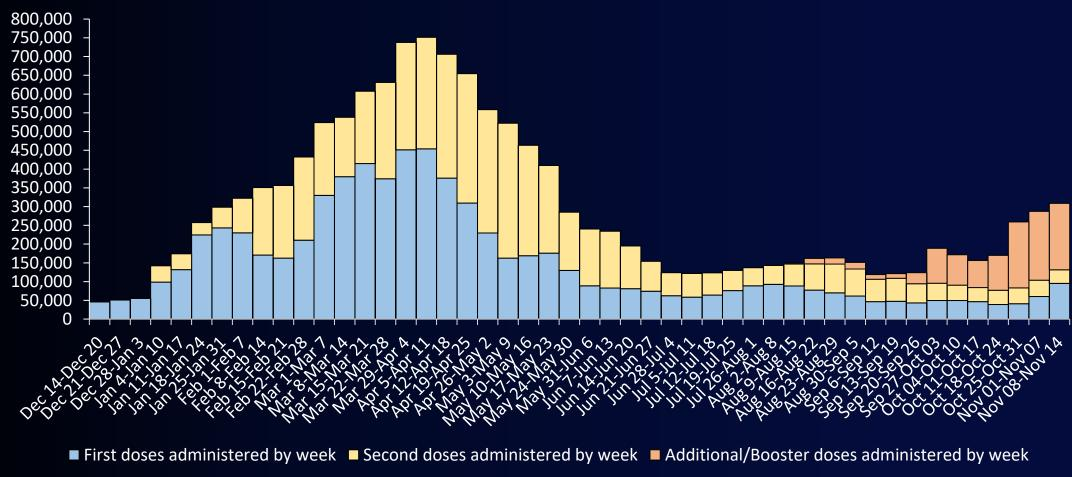


Fixed & Mobile Vaccination Sites Currently Administering Pediatric Doses





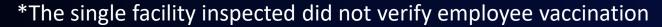
Vaccine Doses Administered Weekly Among All Eligible Persons





Compliance Update November 6th-12th, 2021

Type of Facility	# visited	% compliant with HOO
Restaurants	545	95-98%
Bars	188	86-93%
Night Clubs	17	82-100%
Lounges	38	87-95%





How to Live With Covid

Keep transmission as low as possible to protect most vulnerable, essential workers, and those unable to be vaccinated

- Normalize vaccination
- Mask in higher-risk settings
- Screening testing in higher-risk settings
- Isolate and quarantine when infected or a close contact
- Move gatherings/activities outdoors where possible
- Reduce participation in high-risk non-essential activities



